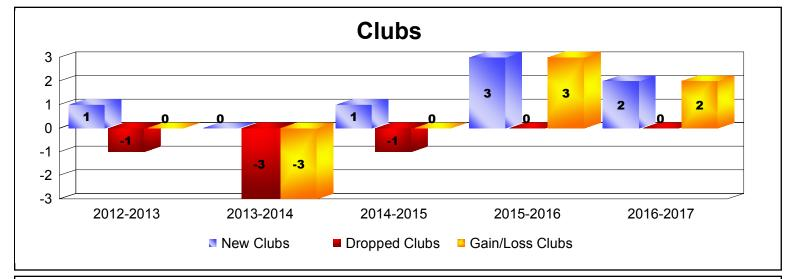
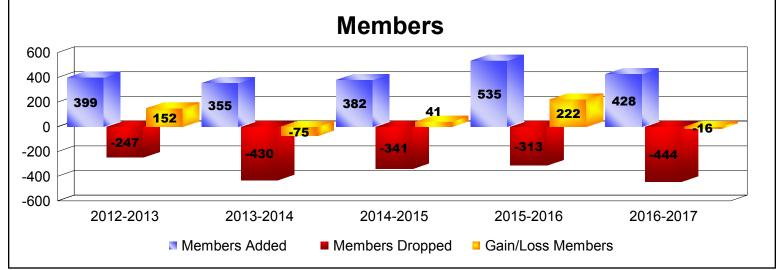
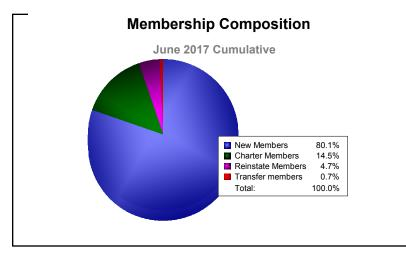
District 300 F

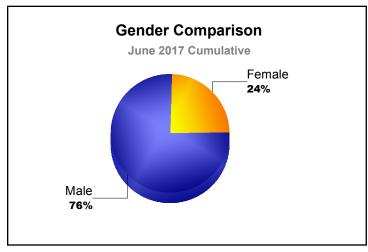
As of June 2017 Cumulative

Year	New Clubs	Dropped Clubs	Gain/ Loss Clubs	New Members	Charter Members	Reinstate Members	Transfer Members	Total Member Added	Total Members Dropped	Gain/ Loss Members
2012-2013	1	-1	0	351	33	12	3	399	-247	152
2013-2014	0	-3	-3	334	3	13	5	355	-430	-75
2014-2015	1	-1	0	316	36	19	11	382	-341	41
2015-2016	3	0	3	411	93	26	5	535	-313	222
2016-2017	2	0	2	343	62	20	3	428	-444	-16
Average	1	-1	0	351	45	18	5	420	-355	65









MBR0065 Page 1 of 1 7/21/2017 12:50:06PM